

COMPOSITE FORMING SMD INDUCTORS









MC1770 series

Features:

Large Current and Low DCR.

Magnetically shielded construction.

High frequency range up to 1.0 MHz.

RoHS compliant* and halogen free.

Low noise.

Operating temperature range: -55°C TO +125°C

Applications:

Voltage Regulator Module (VRM)

Multi-phase regulators

Point-of-load modules

Desktop and server VRMs and EVRDs

Data networking and storage systems

Base station equipment

Battery power systems

Product identification:





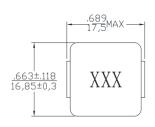


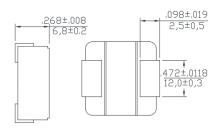


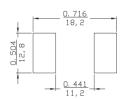


Recommended Layout: [unit: inch/ mm]

Dimensions (unit:inch/ mm):







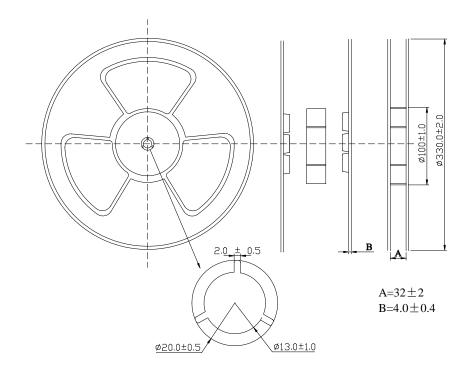
Electrical Specifications @ 25℃						
P/N	100KHz 0.25V	D.C.R (mΩ)		Heat Rating Current	Saturation Current	
	L0(µH) ±20% '@0A	Typical	Max	ldc (Amp) Typical	Isat (Amp) Typical	
MC1770-2R2M1	2.2	2.3	2.8	25	38	
MC1770-3R3M1	3.3	3.4	4.0	25	30	
MC1770-4R7M1	4.7	4	4.5	20	28	
MC1770-6R8M1	6.8	6.5	7.5	18	22	
MC1770-100M1	10	9.2	9.9	14	18	
MC1770-150M1	15	14.5	15.5	12	14	
MC1770-220M1	22	20	25	8	11	
MC1770-330M1	33	30	35	7	11	
MC1770-470M1	47	40	45	7	8	
MC1770-680M1	68	70	80	5	7	
MC1770-101M1	100	110	130	3.7	6	

Note:

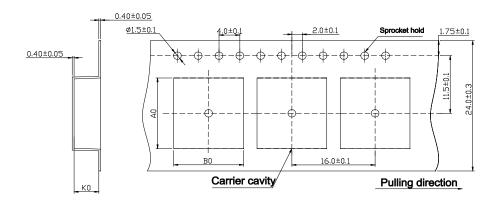
- -All test date is referenced to 25°C ambient.
- -DC current(Idc) that will cause an approximate $\triangle T$ of 40 °C.
- -DC current(last) that will cause Lo to drop approximately 30%.
- •Operating temperature range:-55°C to +125°C.
- The part temperature (ambient + temp rise) should not exceed125°C under the worst operating conditions. Circuit design, component placement, PWB trace size and thickness, airflow and other cooling provisions all affect the part temperature. Part temperature should be verified in the end application.

Packaging

1) Reel dimensions

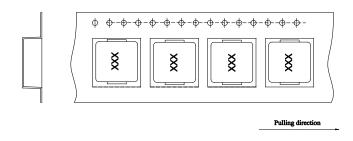


2) Tape packaging dimensions

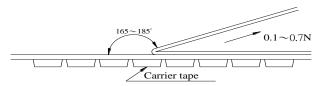


Dimensions Code (mm)					
A0	В0	K0			
17.8±0.1	17.45±0.1	7.3±0.05			

3) Tape Direction



4) Peel force of top cover tape



The peel speed shall be about 300 mm/minute The peel force of top cover tape shall be between 0.1 to 1.3N

Reminders

Please pay sufficient attention to the warnings for safe designing when using these products.

- The storage period is less than 12 months. Be sure to follow the storage conditions (Temperature: 5 to 40°C, Humidity:10 to 75% RHor less).
 - If the storage period elapses, the soldering of the terminal electrodes may deteriorate.
- * Do not use or store in locations where there are conditions such as gas corrosion (salt, acid, alkali, etc.).
- Before soldering, be sure to preheat components.

 The preheating temperature should be set so that the temperature difference between the solder temperature and chip temperaturedoes not exceed 150°C.
- Soldering corrections after mounting should be within the range of the conditions determined in the
 specifications.
 - If overheated, a short circuit, performance deterioration, or lifespan shortening may occur.
- * Self heating (temperature increase) occurs when the power is turned ON, so the tolerance should be sufficient for the set thermaldesign.
- ※ Do not expose the products to magnets or magnetic fields.Do not use for a purpose outside of the contents regulated in the delivery specifications.